





2022 Market Data May 2023



Contents

Forewords

- 1 LEADING TECHNOLOGIES IN THE SECTOR
 Leading technologies in the sector and application examples
- 2 GLOBAL MARKET SIZE

 Total size of Global Information and Communications Technologies Sector
- 3 STAKEHOLDERS OF THE PROJECT

 Data sources used, and stakeholders collaborated with, for subsector categories when calculating the market size in Türkiye
- SCOPE OF THE PROJECT
 Subsectors assessed as part of the study when calculating the market size, and the types of products and services produced by such subsectors
- Information and Communications Technologies (ICT) Sector in Türkiye
 Size of the Information and Communications Technologies Sector in Türkiye

Forewords





Levent KızıltanChairman of the Board, TÜBİSAD

In a new world order fueled by digitalization, sustainable growth is only achieved by countries that are able to make the leaps in technology. In the same vein, the only way for Türkiye to connect to the world and the future is digitalization. At this point, Information and Communications Technologies sector holds utmost importance for our country. Developments in the area of Information and Communications Technologies (ICT) contribute to Türkiye's economic growth, global competitive power and social development, while paving the way for important transformations in all areas of social life.

For 12 years, TÜBİSAD has been publishing the Information and Communications Technologies Sector Market Data Report, which holds significant value for Türkiye, particularly for companies, public institutions, and academia. According to 2022 data, the information and communications technologies market size went from 266 billion liras in 2021 to 408.9 billion liras in 2022.

The data, however, indicates that our sector has not been growing at the desired rate, which is also evident in another of our studies, titled "Türkiye's Digital Transformation Index Report". The index study shows a slight decrease in momentum when compared to countries actively pursuing digital transformation worldwide. Our country, which ranked in the middle section in our study, also ranked 52nd in another international index study. Digitalization is not only associated with sales figures of hardware, software and services, but also, rather very closely, with innovative business models, efficiency of current business models, innovation and human resource skills which create competitiveness.

TÜBİSAD maintains strong faith and confidence in the sector, assuring that challenging years will be overcome without losses and anticipating rapid growth in the sector in the near future.

I would like to thank the Ministry of Industry and Technology of the Republic of Türkiye, BTK, Context, TÜBİSAD members and sector companies for their valuable contributions.





Murat Boyla

Data Market Bilgi Hizmetleri A.Ş.

CEO

A strategically important sector for Türkiye, Information and Communications Technologies has been among the fastest growing sectors in our country in recent years. Boasting a great potential both in terms of exports and employment, our sector creates added value for the national economy. In particular, the digital transformation process has affected the entire business world and started an era full of new opportunities. However, we should not oversee the difficulties brought about by this change. Intense competition, the pace of technological innovations, together with the changes in customer expectations are all reminders that we must always be improving ourselves.


Türkiye's growth in the Information and Technology sector is an indicator of utmost value both economically and socially. Our sector also holds an important place in digital transformations of companies operating in multiple fields. Our lives are intertwined with new technologies, business models and digital transformation processes. In such a process, we have to adapt fast so we can remain competitive and achieve sustainable success.

The Information and Communications Technologies Sector Market Data Report created by TÜBİSAD is of great importance in terms of revealing important data on the sector.

I express my gratitude to all stakeholders involved in the project, including the Ministry of Industry and Technology, the Information and Communications Technologies Authority, Context, TÜBİSAD employees, and our board members. Their contributions have added significant value to this important work in our industry.

With our 30 years of experience, Data Market is committed to contributing to the growth of our sector by continuously evolving and investing in sustainable IT solutions. We recognize the ever-changing nature of the industry, much like technology itself, and remain dedicated to its development.





M. Buğra Koyuncu Logo Grup CEO and Board VP

The Information and Communications Technologies Sector 2022 Market Data Report, with its valuable insights, results, and forecasts, will aid us in analyzing our country's potential in this field and optimizing the opportunities available, just as in previous years. We extend our gratitude to the Republic of Türkiye, Ministry of Industry and Technology, the Information and Communications Technologies Authority, and TÜBİSAD for their valuable contributions to this comprehensive and informative study.

The ICT sector is experiencing ongoing growth, particularly fueled by the advancements in cloud computing, artificial intelligence, 5G, Blockchain, IoT, and digitalization. This momentum is strengthening the sector further. The growth of organizations is significantly influenced by the agile and rapid adaptation capabilities developed through these technologies.

The success of our sector, which serves as a driving force for various industries, is attributed to our country's strategic geographical location, dynamic business environment, and the presence of young, innovative, and talented employees. Supportive initiatives, such as the emergence of innovative business models, particularly with cloud-based software, improved digital literacy, and the implementation of incentives, play a vital role in fostering the development of the information and communications sector.

I am confident that as the adoption of vehicles equipped with efficient and smart solutions powered by new technologies increases, our industry data will depict a significantly more positive outlook in the coming years. Logo Yazılım remains steadfast in our commitment to supporting the advancement of our industry, leveraging our 39 years of experience, R&D, and innovation capabilities. Our aim is to ensure that Türkiye takes a leading position in the information and communications technologies sector.

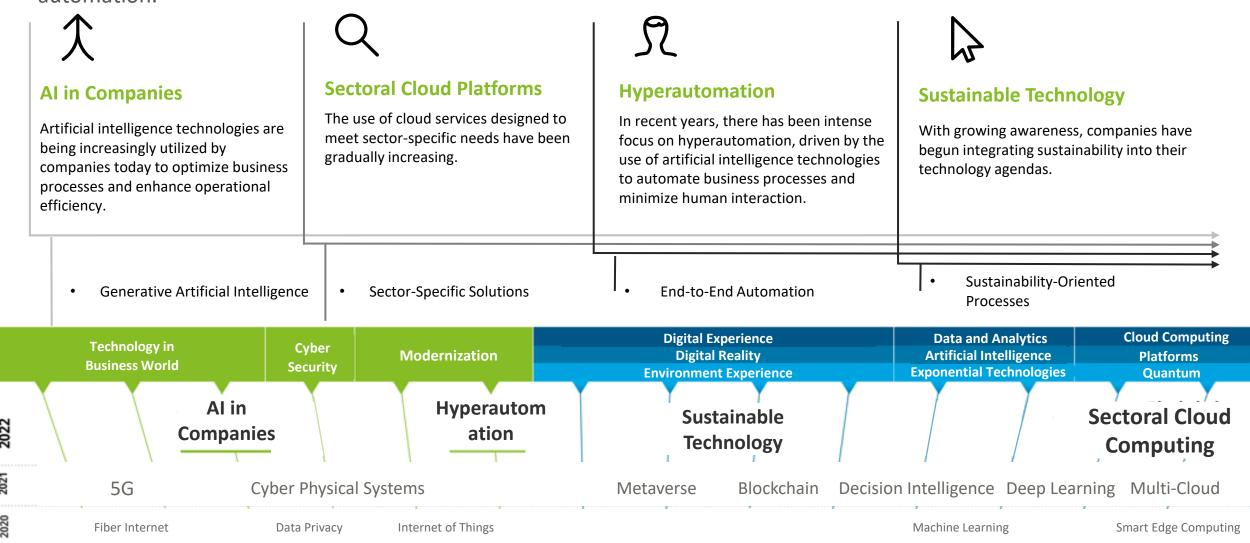
1. Leading technologies in the sector

Leading technologies in the sector

Leading Technologies in the Sector



There is a growing demand in the business world for technological solutions that promote sustainability, efficiency, and automation.



9

Al in Companies

Companies are progressively recognizing the value that comes with integrating artificial intelligence (AI) into their business processes.



- Technological advancements have made it possible to widely and easily deploy Al-enabled systems more than ever before.
- By automating process flows, companies are leveraging AI to enhance operational efficiency and reduce costs.
- For instance, Al-powered chatbots allow companies to decrease their process costs by up to 30%.

1.7 times higher

Likeliness of companies with an AI strategy to achieve their goals compared to companies without a strategy in this area

- The advancement of Generative AI technology enables companies to reduce application development time when utilizing AI as an assistive technology.
- The use of applications such as ChatGPT and DALL-E are becoming widespread and codes, text, video, simulation, and other types of outputs can be generated by artificial intelligence.

Companies' Artificial Intelligence Investments (Million Dollars)



 $Source: \ Deloitte\ Analysis,\ Deloitte\ Tech\ Trends,\ Grandview\ Research$

Al in Companies

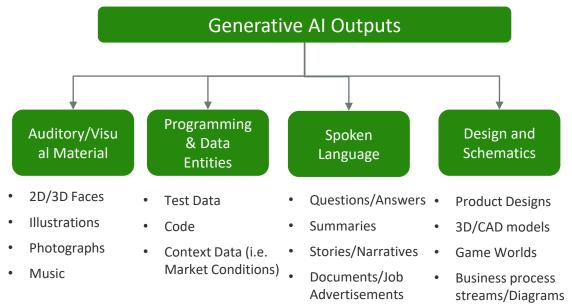
While the use of generative artificial intelligence is increasing, its integration to work processes and impact on the ways to do business are monitored in all sectors.



Generative artificial intelligence generates content which reflects the properties of the data learned by the AI, but is not repetitive by nature. For such a process, AI can learn present data. It can generate various new content such as images, videos, music, speech, text, software code and product designs.

The **economic and social impacts** of generative AI, capable of **swiftly performing time-consuming tasks** like coding, designing, and writing, are expected to

become evident in the short term.





By 2025, data generated by generative AI is expected to **account for 10%** of all data



By 2025, **30% of the marketing messages** from large corporations **will be generated by AI**



By 2027, 30% of manufacturers will be using generative artificial intelligence to increase product development efficiency.

Al in Companies

Sectoral Cloud Platforms

Hyperautomation

Sustainable Technology



Al's value is undeniable, but the focus has shifted to optimizing its utilization - to enhance efficiency, establishing trust among employees and users is crucial.

Trust in artificial intelligence is increasingly significant for companies, as computers now **play roles** not only in numerical operations **but also in decision-making processes**. In today's data-driven business landscape, companies that effectively **leverage artificial intelligence** are **making faster progress** towards their goals.

- ✓ The extensive adoption of artificial intelligence in industries has facilitated easier access to technology.
- ✓ As access to AI becomes more accessible, prioritizing trust in its usage and efficiency has surpassed the importance of creating superior algorithms.



73% – Companies that see AI as critical to success

41% – Companies with concerns about ethics and transparency in the use of AI


How can artificial intelligence be made more reliable?

Data Transparency

A more transparent data collection process will increase user awareness regarding why data is collected and how data is meant to be used. In this way, users will have better knowledge regarding the value created by artificial intelligence.

Explainable Algorithms

The **closed-box** nature of algorithms makes it difficult to explain how Al-generated recommendations are arrived at. Using more explainable algorithms is vital for managers and employees to **employ artificial intelligence as a decision support tool**.



Source: Deloitte Analysis, Deloitte Tech Trends

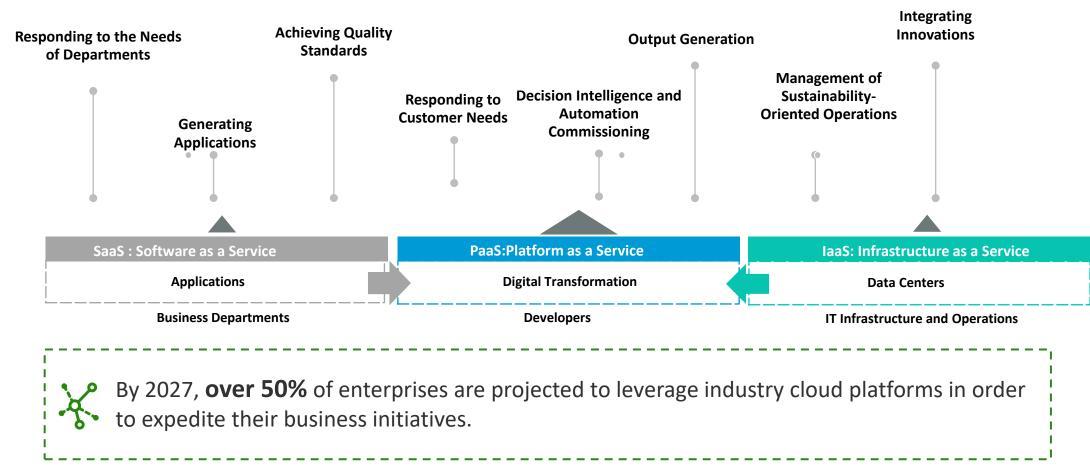
Al in Companies

Sectoral Cloud
Platforms

Hyperautomation
Technology



Industry cloud platforms are designed to address specific needs by providing industry-specific functionality through SaaS, PaaS and IaaS. Companies are anticipated to boost their investments in industrial cloud platforms to adapt to evolving demands, business practices, and enhance their agility.



Source: Gartner, Deloitte Analysis

Al in Companies Sectoral Cloud Platforms

Hyperautomation

Sustainable Technology



While the growing number of cloud computing providers is making technology more accessible each day, process-oriented personalized digital experiences are being developed through innovations in cloud infrastructure.

Sector-Specific



Companies have started to prioritize the value that artificial intelligence will add to their business processes rather than technological developments in cloud computing.



Cloud platforms account for 15% of the total IT spending in 2022.

Sectoral Cloud Platforms

Sector-Specific Solutions

(i.e. Clinical trials, Banking, IoT)

Customer-Oriented Systems

(i.e. CRM, Customer Care and Case Management)

Operational Systems

(i.e. ERP, HR Portals, Financial Management)

Sector-Agnostic Products

(i.e. E-mail, Conference Calls)

Technology Products

(i.e. Development, Storage Platforms)

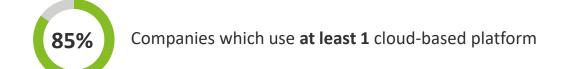
Al in Companies Sectoral Cloud Platforms

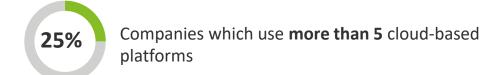
Hyperautomation

Sustainable Technology



The meta cloud technology facilitates data sharing and integration among different cloud services.





- ✓ The more different solutions providers companies use, the more cloud platforms they use.
- ✓ Today, the number of cloud providers used by a company tend to be directly proportional to possible complexity and issues that may arise in cloud use.
- Using multiple cloud providers may lead to purchasing of repetitive services.
- The justified difficulty of managing multiple security configurations and data storages can compromise security.
- The management of multiple cloud providers and comprehension of their intricate structures can present challenges in terms of human resources.

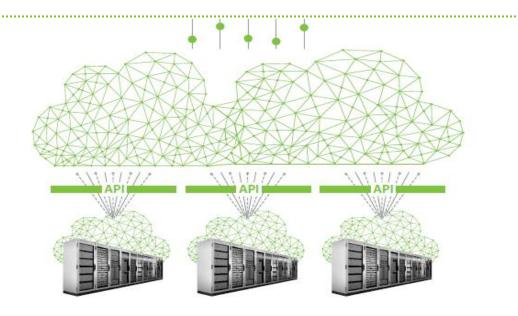
Source: Deloitte Tech Trends, Deloitte Analysis

© 2022 Deloitte Danışmanlık A.Ş.

Simplicity as a Service: Meta Cloud

The Meta Cloud approach establishes a compatibility layer that grants access to shared services, including storage, AI, data, security, governance, and application development. This layer effectively controls multiple cloud platforms, guaranteeing security and ensuring consistent operation of applications.

By simplifying cloud services, companies can reduce security risk, increase user privacy, decrease costs and output more work with less resources.



Hyperautomation

Al in Companies

Sectoral Cloud Platforms

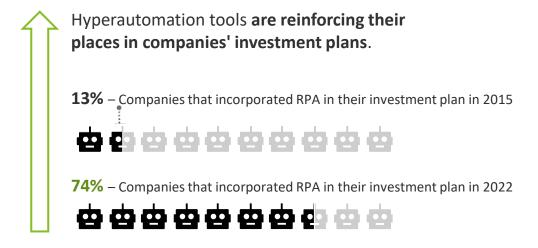
Hyperautomation

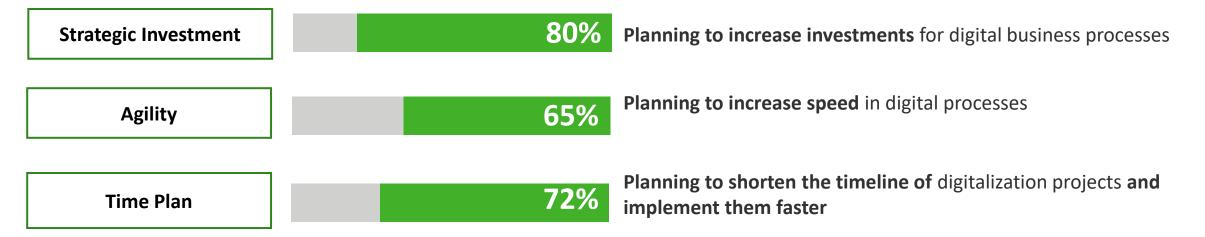
Sustainable Technology



Organizations' investments in automation continue to increase.

Organization-oriented hyperautomation is a systematic approach employed by organizations to swiftly identify, evaluate, and automate business and IT processes. Hyperautomation encompasses the integration of various technologies, tools, or platforms such as AI, machine learning, robotic process automation (RPA), and business process management (BPM).





Source: Deloitte Analysis, Gartner © 2022 Deloitte Danışmanlık A.Ş.

Hyperautomation

Al in Companies

Sectoral Cloud
Platforms

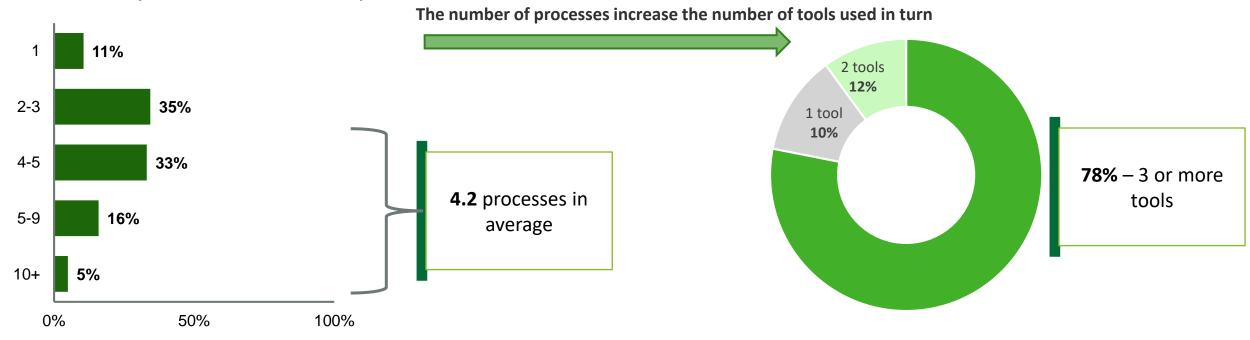
Hyperautomation
Sustainable
Technology

Managers' focus on growth and organizational excellence is driving the acceleration of hyperautomation initiatives, leading organizations to seek automation for as many processes as feasible.



The main reason why hyperautomation continues to be a trend is that **companies are constantly demanding accelerated growth** and automation **can be integrated into business processes without being tied to any particular technology or vendor**.

Number of processes automated in companies



Source: Deloitte Analysis, Gartner

Hyperautomation

Al in Companies Sectoral Cloud Platforms Hyperautomation Sustainable Technology



Companies that adopt an end-to-end automation approach, as opposed to task-based automation, expedite their journey towards achieving digital maturity goals.

- ✓ Many companies have started their automation journey with basic tools such as RPA to automate tasks in specific areas such as finance processes.
- ✓ While such initiatives provide value to companies, the limitations of limiting the process of increasing automation to specific processes and tools are now manifesting.
- As companies **steadily progress from basic task-based automation towards end-to-end automation**, aiming for digital maturity, certain **obstacles** along the journey have been identified, including:



- End-to-end automation entails the complete automation of all workflows, spanning from the initial input to the final output. This transition from task-based automation
 - Enables increased productivity and cost savings by automatizing all processes
 - Reduces the risk of human error and improves output quality by reducing the need for manual intervention
 - Enables rapid adaptation to changing market demands and customer expectations with seamless integration between systems and applications.
 - Allows companies to expand or alter their operations as required.

Source: Deloitte Analysis, Deloitte Tech Trends

Sustainable Technology

Al in Companies

Sectoral Cloud
Platforms

Hyperautomation
Technology

TÜBİSAD

The place of sustainable technologies in companies' investment plans is growing.





Driving forces to incorporate sustainability into strategic plans are increasing

Companies are facing stakeholder and investor pressure to integrate environmental, social, and governance factors into every facet of their organization. This includes incorporating sustainability principles into long-term decision-making processes.



Integrating sustainability at the heart of technology is important in terms of creating long-term value

Managers require a technology-driven approach that is sustainable in order to accomplish the environmental, social, and governance objectives of their businesses.

Source: Deloitte Analysis, Gartner



Sustainable technology encompasses a variety of solutions that yield environmental, social, and governance outcomes.

Companies' Contact Points with Sustainability






Airtel Sustainable Data Centers

Sustainable data centers play a crucial role in safeguarding the environment and maintaining resilient infrastructure. Airtel powers its data center facilities using renewable energy sources such as solar, hydro, and wind energy. This approach ensures energy efficiency and contributes to the reduction of greenhouse gas emissions.

Source: Deloitte Analysis, Gartner



Unilever Sustainable Operations

Unilever is enhancing traceability within the palm oil supply chain by leveraging geo-analytical technologies. This approach enables the sourcing and sustainable procurement of raw materials, enhances risk management throughout the supply chain, and ensures compliance with ESG standards.



OCBC Bank Sustainable Finance

Banks and financial institutions are progressively integrating ESG factors into their financial decision-making processes. OCBC Bank actively promotes and monitors the ESG performance of its clients. It assesses ESG risks and opportunities in activities like lending and debt issuance, aiming to foster a more sustainable and resilient financial system.

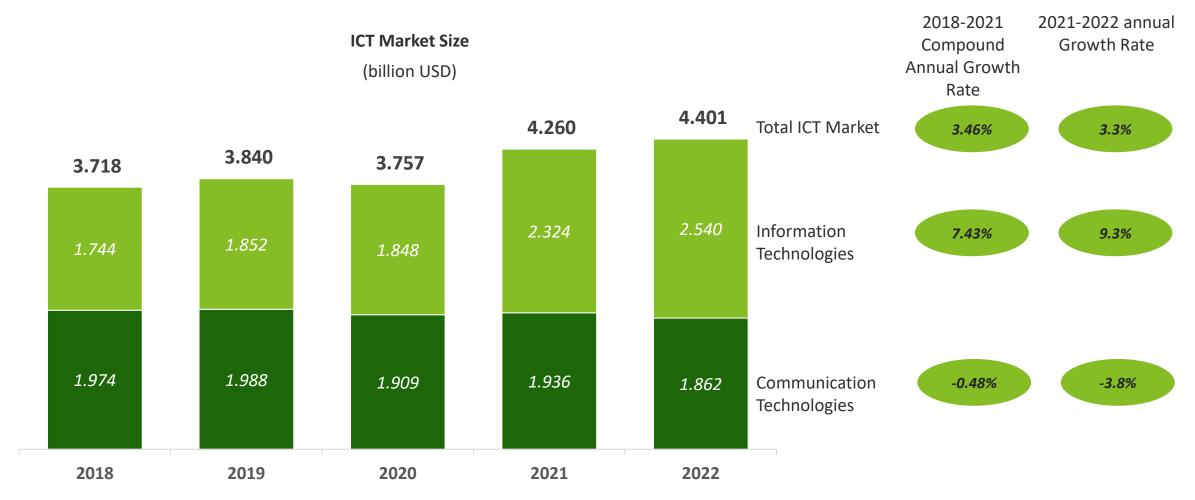
2. Global Market Size

Total size of Global Information and Communications Technologies Sector

Size of the Global ICT Market in 2022



The size of the global ICT market grew by 3.3% to 4.4 trillion dollars in 2022, while the information technologies and communications technologies market sizes increased by 9.3% and shrunk by 3.8%, respectively.



Note: Sums may differ due to rounding. Source: Gartner, Deloitte analysis © 2022 Deloitte Danışmanlık A.Ş.

Future Expectations and Global ICT Market Growth Expectation



It is estimated that the global ICT market will grow by 5.5% in 2023 to reach 4.6 trillion dollars before achieving an annual growth rate of 5.6%, reaching 5.8 trillion dollars in 2026.

ICT Market Size Driving Forces (billion USD) Increased investment in end-user **YBBO** markets as economic growth Total ICT Market 5.6% accelerates 5.784 Increasing investments in the market 5.418 5.043 through increased analytics, cloud 4.643 computing, smart city technologies, sectoral platforms and digital transformation Information awareness **Technologies** 3.632 3.322 3.020 Difficulties in finding financing as a 2.737 result of countries raising interest rates to control inflation The ongoing process between Russia Communication 2.153 and Ukraine leading to restrictions in 2.096 2.023 1.907 **Technologies** the supply of products and services 2023 2024 2025 2026

Note: Sums may differ due to rounding. Source: Gartner, Deloitte analysis © 2022 Deloitte Danışmanlık A.Ş.

Restrictions

3. Stakeholders of the Project

Data sources used, and stakeholders collaborated with, for subsector categories when calculating the sector size in Türkiye



Project Consultant

Deloitte.

Project Data Partners







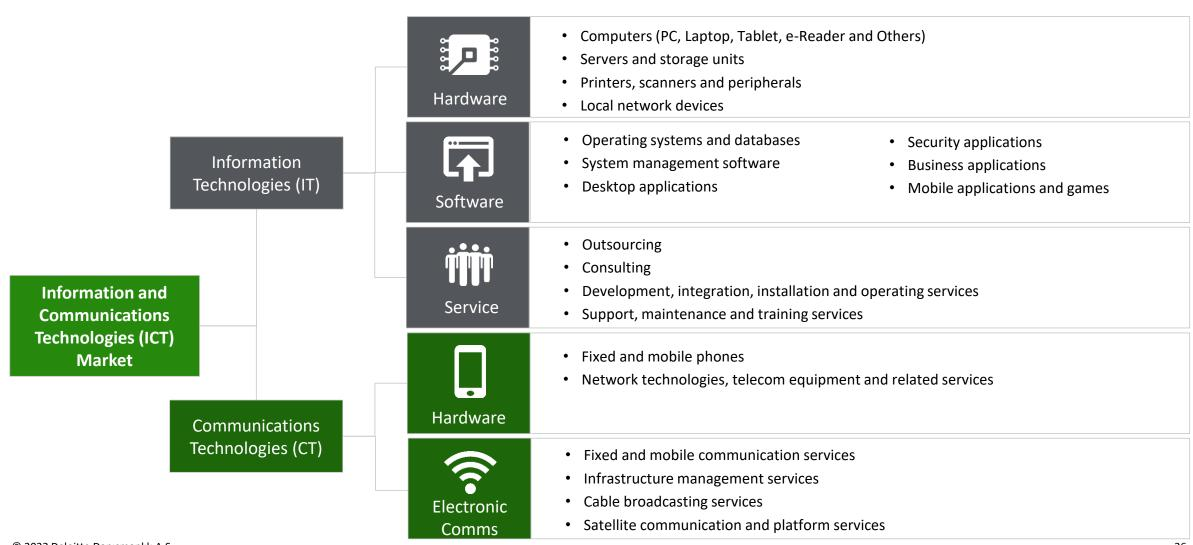
4. Scope of the Project

Subsectors assessed as part of the study when calculating the sector size, and the types of products and services produced by such subsectors

Scope of the Project

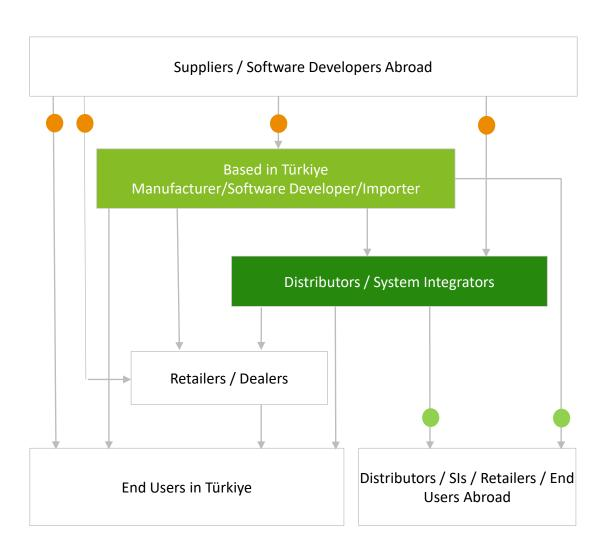


TÜBİSAD's Market Data study, which has been conducted since 2012, has been performed with Deloitte with a standardized scope and methodology for the last 11 years.



Measurement methodology





Sector size is calculated and verified through a bottom- up approach. In addition to the data provided by our sector companies through a

comprehensive survey, data from institutions such as BTK, Context, SASAD and the Ministry of Industry and Technology is also utilized.

- Company and sector data is measured properly to avoid any overlaps or duplicate calculations.
- Company data is gathered together with different breakdowns:
 - Sales direct to end-users vs through distributors
 - Import vs export
 - Origin of products and services
 - Technopolis share



Sector Players in the Scope of the Study



All data collected as part of the market data project is provided by sector companies. The number of companies covered by our study was 9,121 in 2022.



5. Information and Communications Technologies (ICT) Sector in Türkiye

Size of the Information and Communications Technologies Sector in Türkiye

Total Sector Size (billion TRY)



In 2022, the market size reached 408.9 billion TRY (USD 24.7 billion).

ICT Market Size

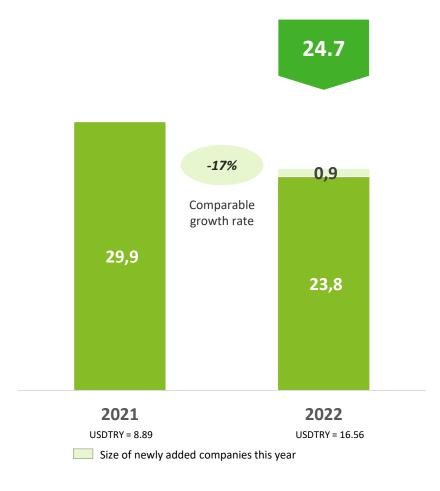
(billion TRY)



Size of newly added companies this year

Annual changes refer to comparable rates of growth. Note: Sums may differ due to rounding. © 2022 Deloitte Danışmanlık A.Ş.

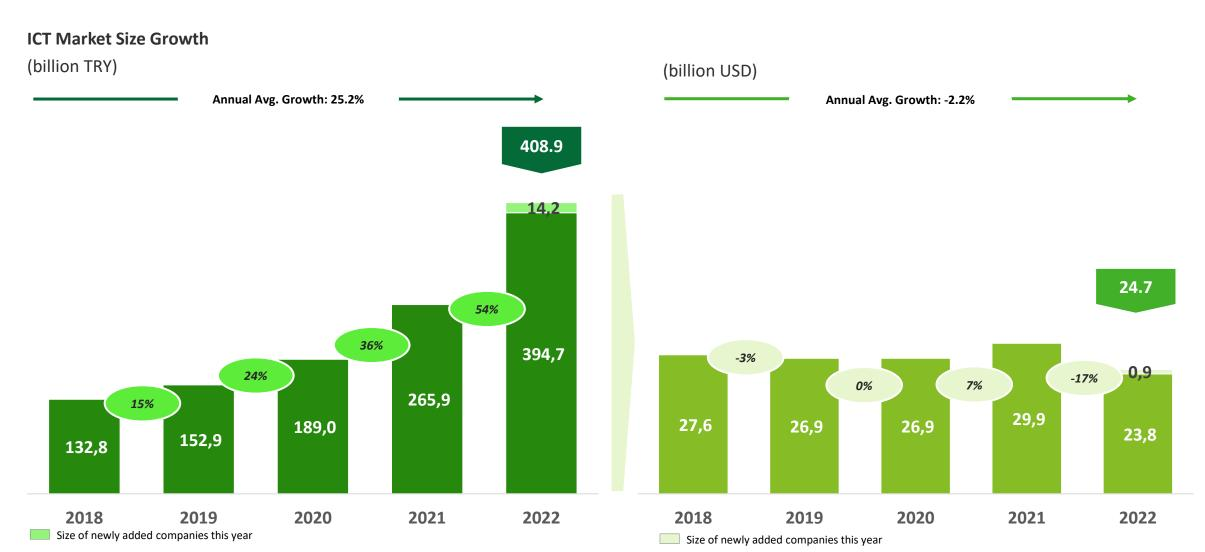




Total Sector Size (billion TRY and USD)



Between 2018 and 2022, the annual average growth of the sector on a TRY basis was 25.2%.



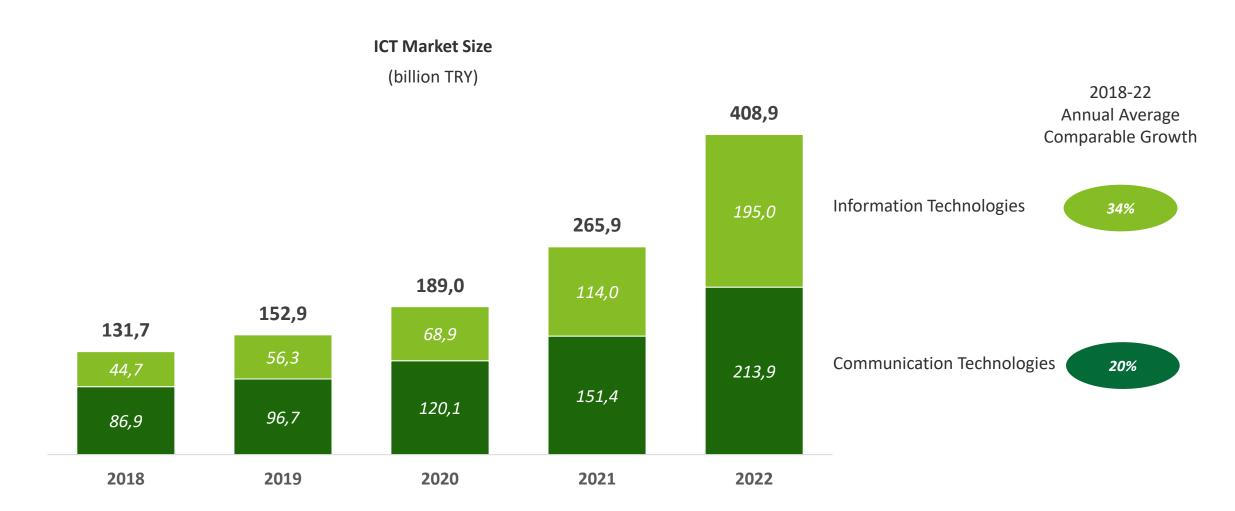
 $\label{lem:comparable} \mbox{ Annual changes refer to comparable rates of growth.}$

Note: Sums may differ due to rounding.

Information and Communications Technologies Market Breakdown (billion TRY)



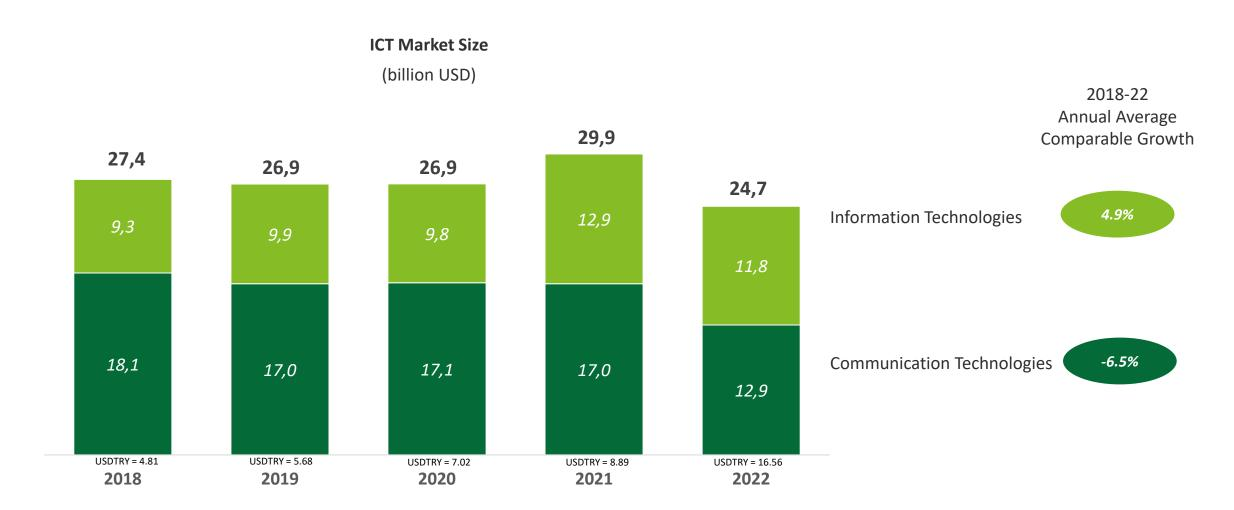
Information Technologies grew faster between 2018-2022 compared to Communications Technologies.



Information and Communications Technologies Market Breakdown (billion USD)

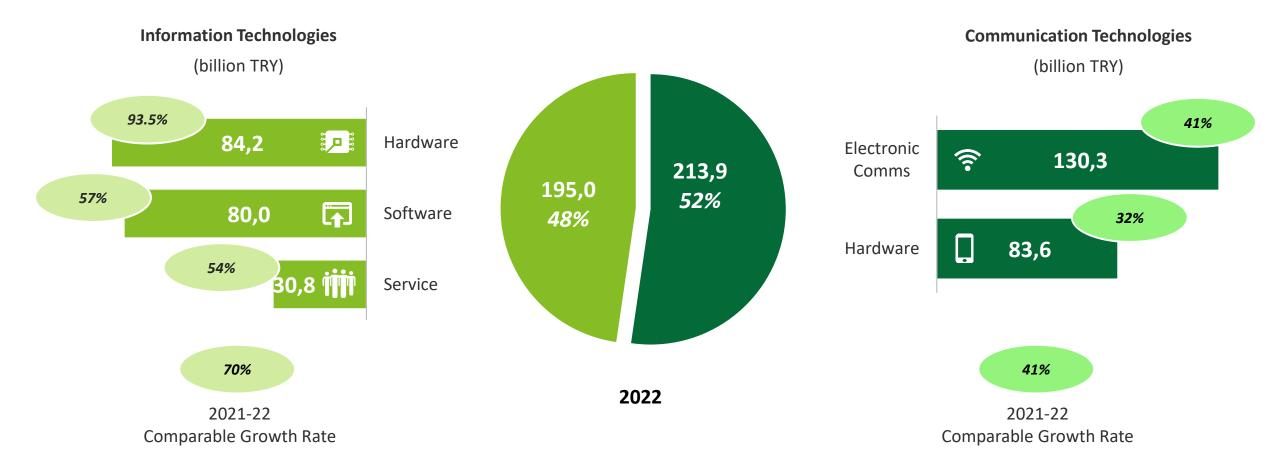


Information Technologies grew in spite of the increasing exchange rate, while Communications Technologies were affected by said exchange rate and shrank.



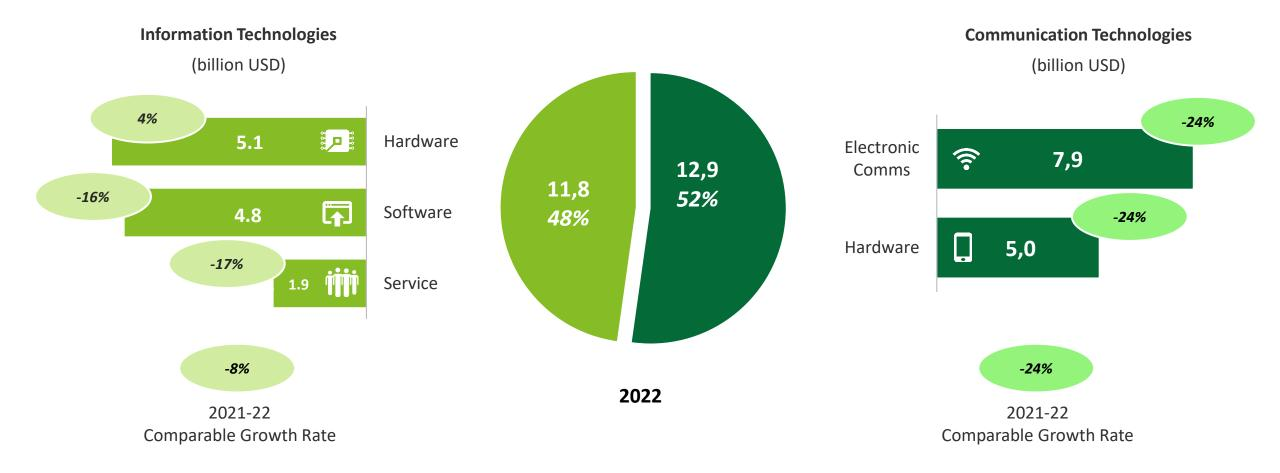
Information and Communications Technology Industry Subcategories





Information and Communications Technology Industry Subcategories





Technology Development Zones



37

Technopolis in Türkiye	2021	2022	Change
Number of Technopolis	92	97*	5.4%
Number of Companies	7707	8972	16.4%
Number of Employees	79,641	93,173	17%
Total Revenues (billion TRY)	51.8	75.6	46%
Total Exports (billion TRY)	13.3	19.9	50%
Revenue per Company (million TRY)	6.7	8.4	25.4%
Revenue per Employee (thousand TRY)	650	811	24.8%
Exports per Technopolis (million TRY)	144.9	204.9	41.4%
Exports per Revenues	26%	26%	-

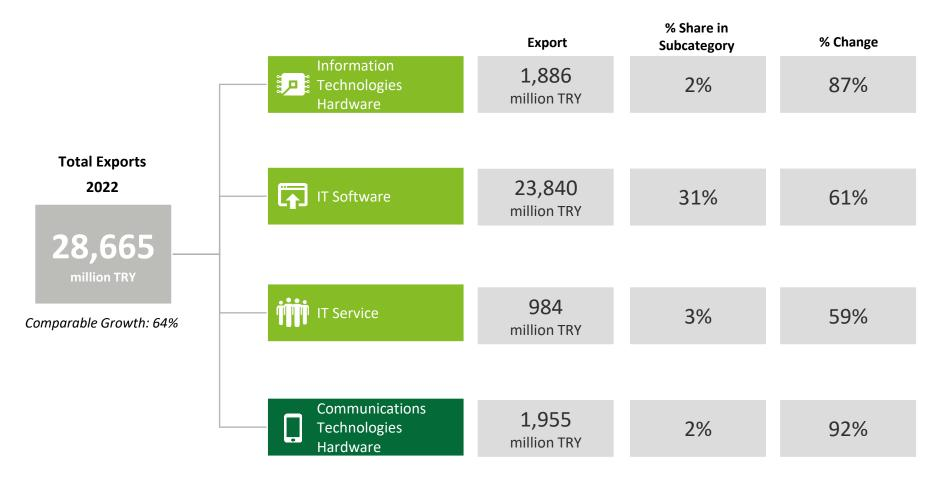
Source: Republic of Türkiye, Ministry of Industry and Technology

^{*}There are 82 operating technology development zones from a total of 97. Remaining 15 zones are not operating due to ongoing infrastructure construction.

ICT Sector Exports



The largest share in total exports is that of the Information Technologies Software category.



^{*}Mobile phones are excluded.

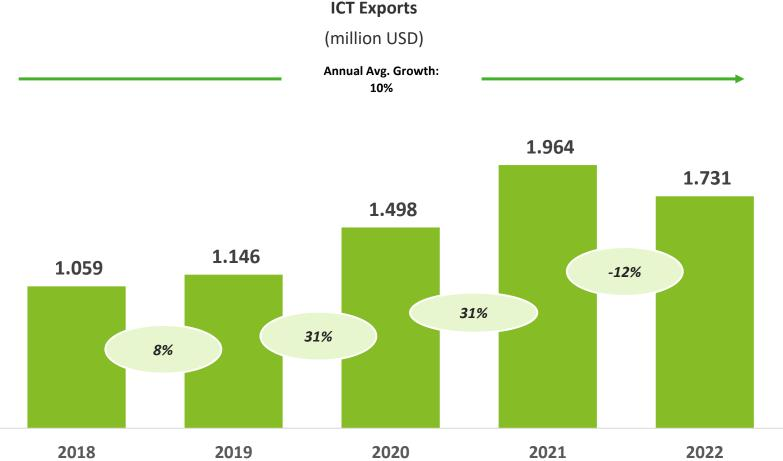
Annual changes refer to comparable rates of growth.

Note: Sums may differ due to rounding.

ICT Sector Exports



The total exports of the sector grew by an average of 10% annually on a dollar basis between 2018 and 2022.



- In 2022, the total sector size experienced a growth of 54% in terms of Turkish lira, while total exports increased by 64% in parallel.
- The most important category driving the increase is the growth in the Information Technologies – Software category, which also has the largest share in exports.
- Between 2018 and 2022, the average annual growth in dollar terms was 10%. However, there was a contraction in dollar terms between 2021 and 2022 due to fluctuating exchange rates during that period.

ICT Sector Exports

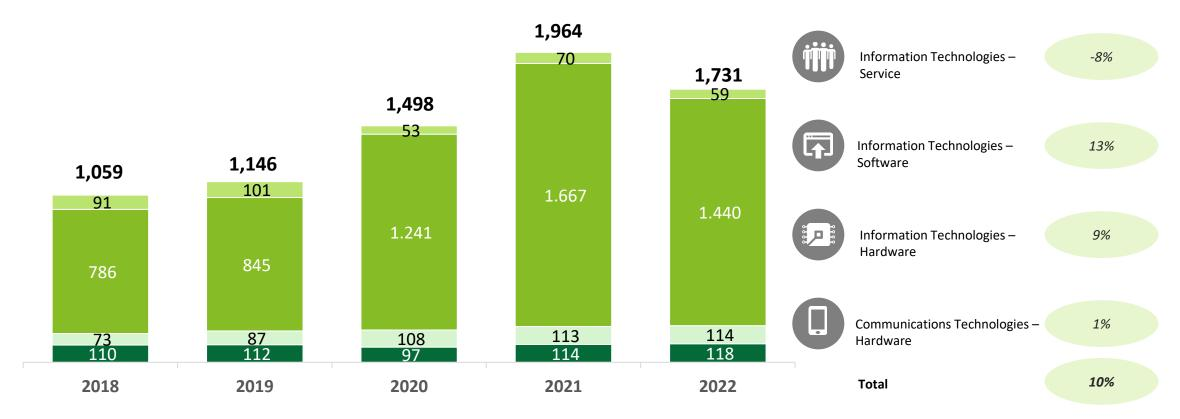


Development of subcategories- million USD

ICT Exports

(million USD)

2018-22 Average Rate of Change

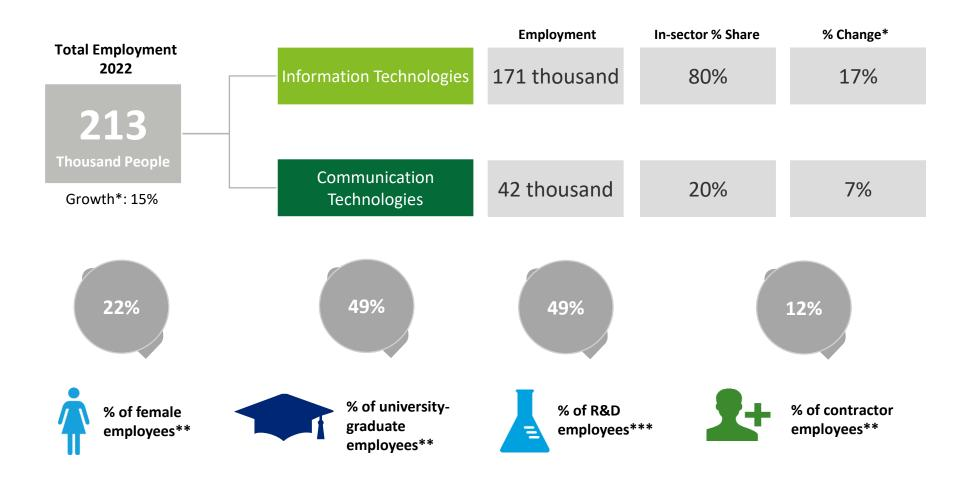


Note: Sums may differ due to rounding.

Employment (in thousands)



The total jobs in the sector reached 213,000 in 2022 with a growth rate of 15%.



^{*}Growth rates refer to comparable rates (calculated by excluding surveyed firms for the first time this year).

^{**:} Based on Survey Respondent Firms and BTK data

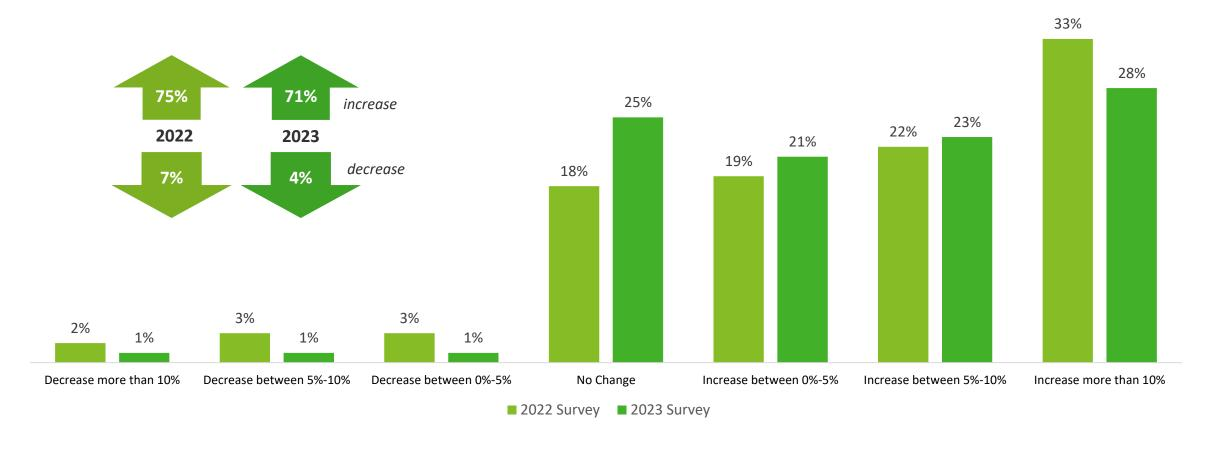
^{***:} Survey Respondent Firm, data from the BTK and the Ministry of Industry and Technology of the Republic of Türkiye © 2022 Deloitte Danışmanlık A.Ş.

Employment



In 2023, the rate of sector players expecting a growth in the sectoral employment has reduced compared to 2022.

In your view, how is the number of employees for your company likely to change this year?

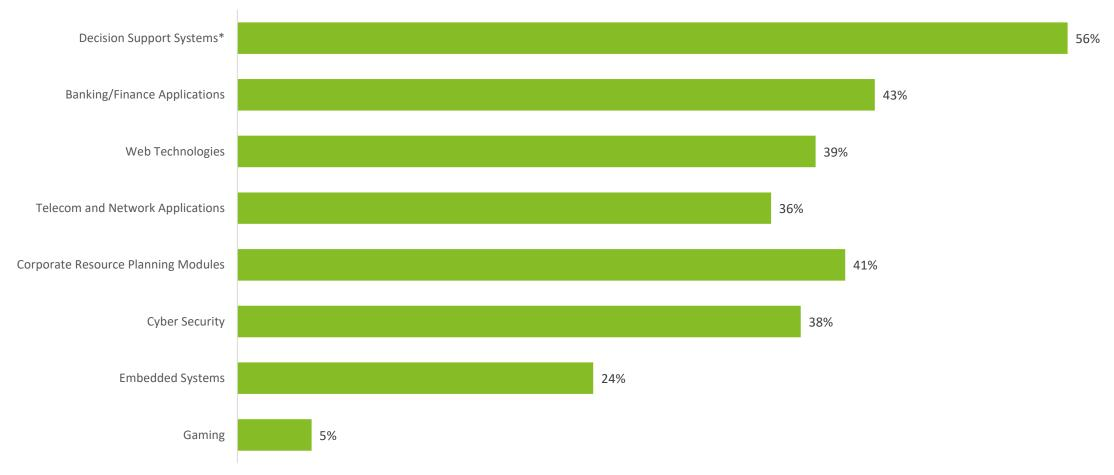


Software Development Activities in the Sector



Among the companies included in the study, decision support systems emerge as prominent players within the software industry.

What are the areas in which your company have software development activities?



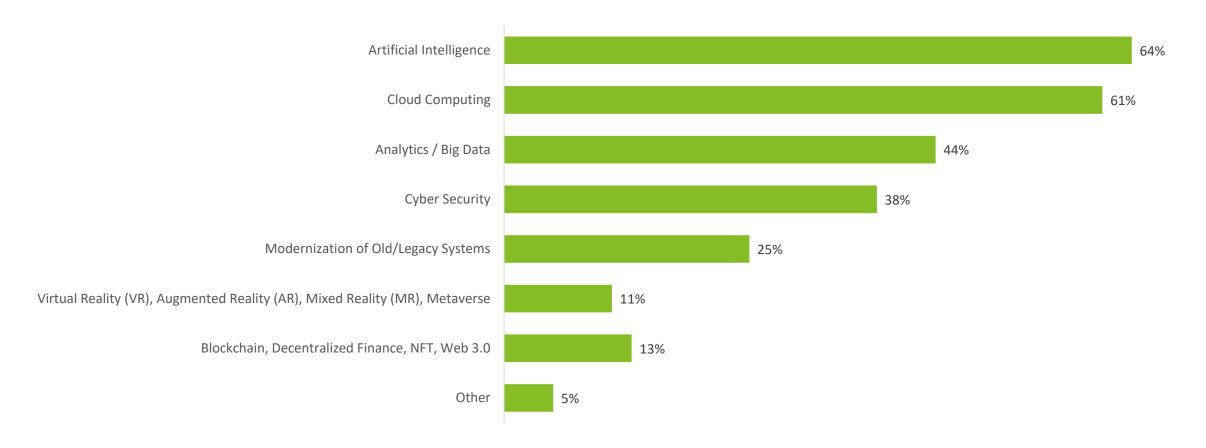
^{*}It contains artificial intelligence, business intelligence and data integration, analytical models, optimization and simulation models. Among respondent firms with software revenue, N = 80

Impact Areas of the Sector



Participants expect that artificial intelligence and cloud computing will be the main technological area in the 1 to 3 years to come.

For the next 1 to 3 years, which of the following technological areas will have the most impact on your sector? (Choose three answers at most)

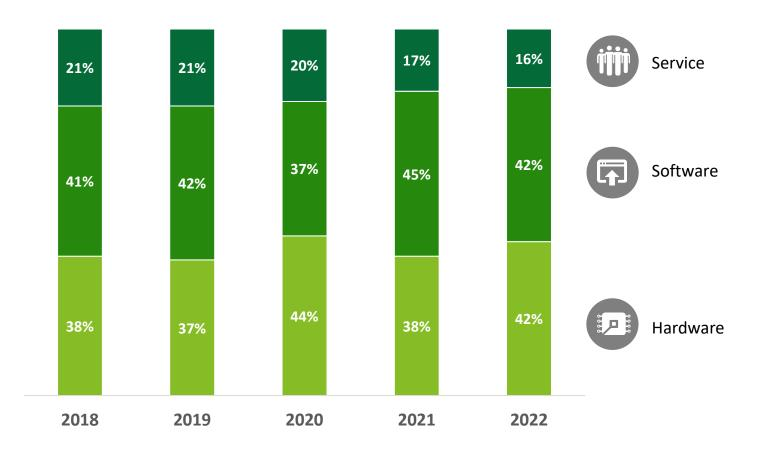


Shares of Subcategories Over Years



In 2022, there was a shift in the distribution of components within the information technologies market, with a decrease in the share of software and an increase in the share of hardware.

Information Technologies Market Components



- In 2022, a significant increase was observed in the share of Information Technologies in the overall market.
- Similarly, there is a change compared to last year in the subcategories of Information Technologies.
- The share of hardware, which experienced a notable decrease between 2020 and 2021, rebounded in 2022 due to the rise in the exchange rate.
- On the software front, which comprises nearly half of the IT market, a decline was observed in 2021-2022 following an increase in 2020-2021.

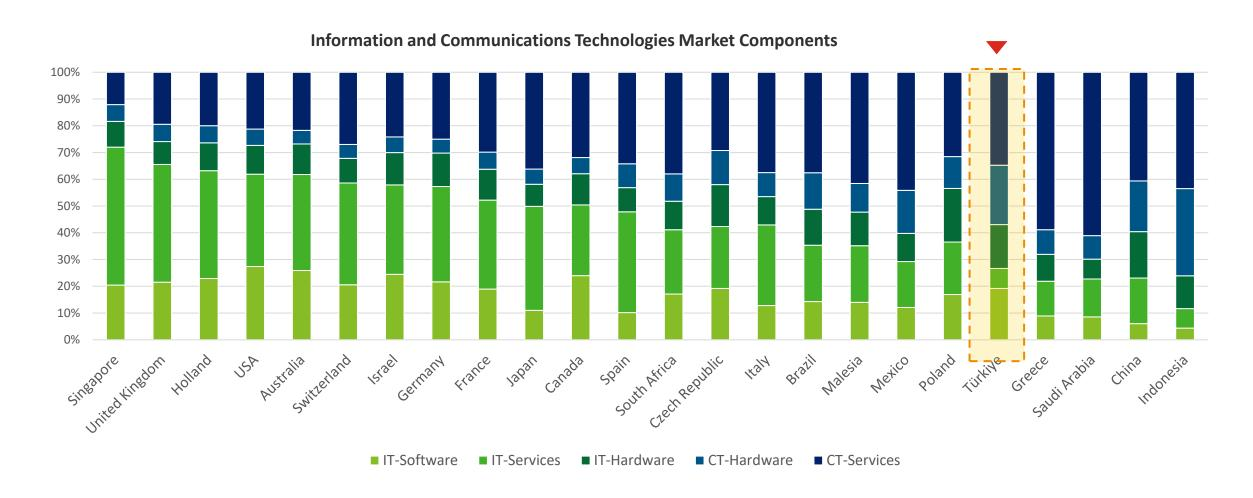
Note: Sums may differ due to rounding.

Shares of Subcategories by Countries



46

When the countries assessed are ranked according to the share of Information Technologies in the overall sector size, Türkiye's profile is similar to that of developing countries.



2022 Information and Communications Technologies Market



billion TRY



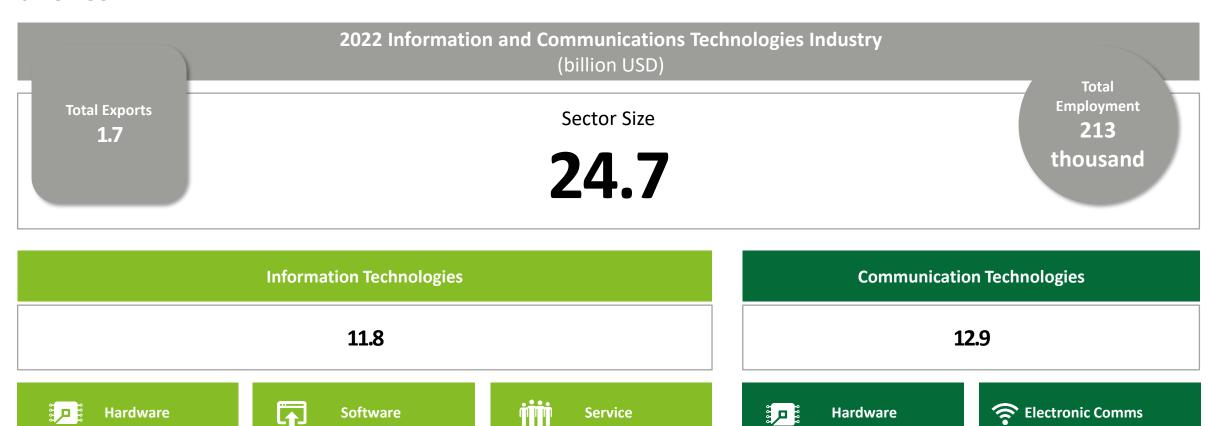
2022 Information and Communications Technologies Market

Software

4.83



billion USD



Service

1.86

Hardware

5.08

Electronic Comms

7.87

Hardware

5.05





THANK YOU

We would like to thank the
Ministry of Industry and Technology
of the Republic of Türkiye, BTK,
Context, TÜBİSAD members and sector companies
for their valuable contributions.

This report was prepared by Deloitte Türkiye for TÜBİSAD. Any other use or disclosure in whole or in part of this information without the express written permission of TÜBİSAD and Deloitte Türkiye is prohibited.



With support from...



